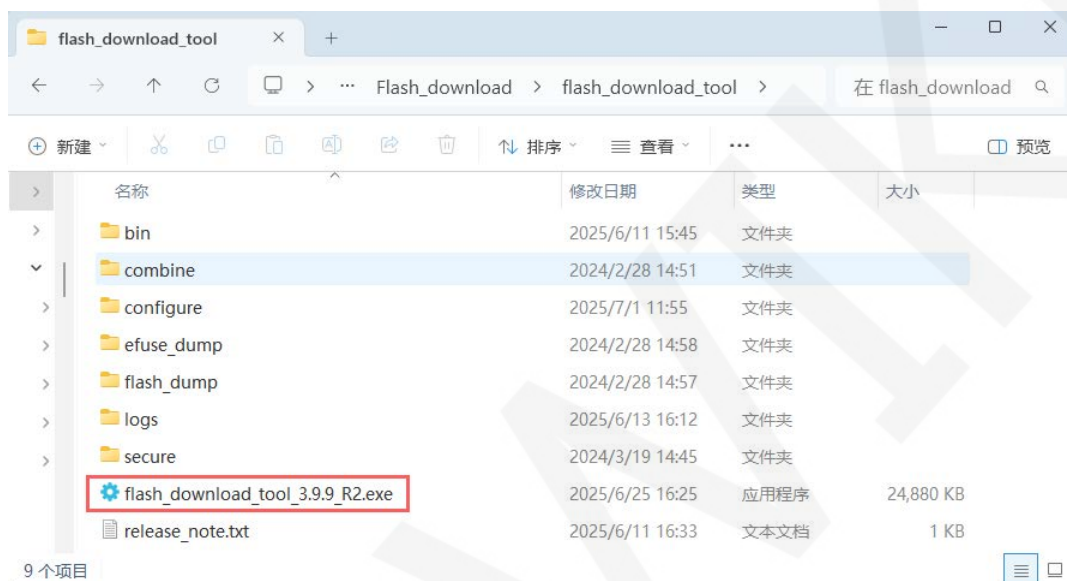


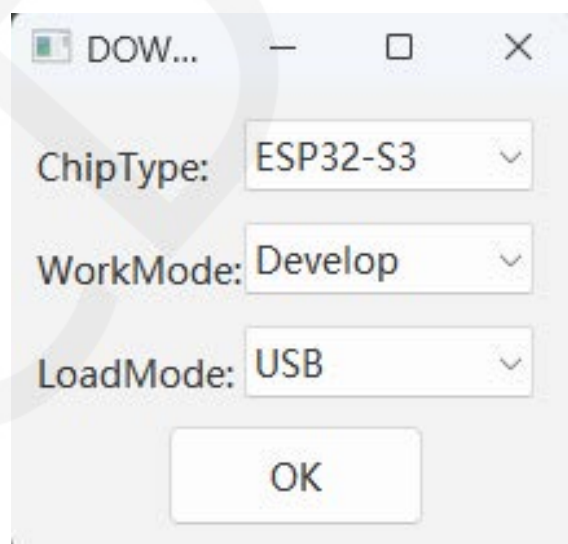
1. download **flash_download_tool** tool bag information (also can be used provided),
download address:

<https://www.espressif.com.cn/zh-hans/support/download/other-tools>

2. Download after decompression, open **flash_download_tool** directory and find
flash_download_tool executable file, as shown in the figure below:



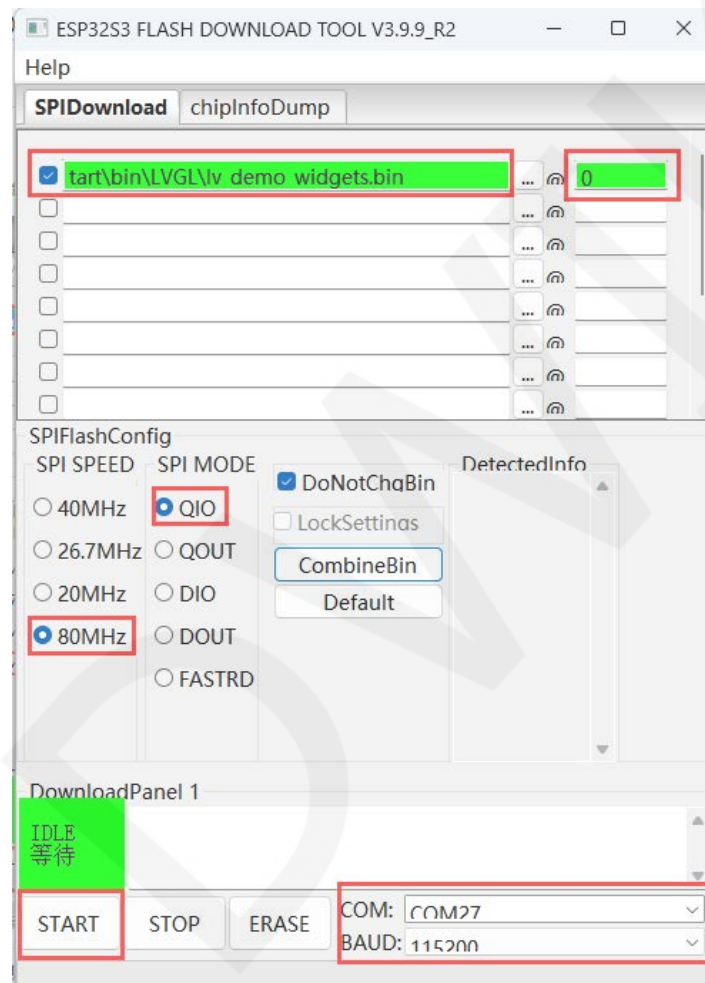
3. Double-click to open flash_download_tool tools, according to the following Settings,
and then click OK:



4. Open the tools, for the following option:
 - A. choose the bin file need to burn;
 - B. Set the burning address to 0;

- C. Set SPI_SPEED;
- D. Set SPI_MODE;
- E. Set COM;
- F. SetBAUD;

Click the **START** button to start burning, as shown in the following figure:



5. When the following prompt appears, it indicates that the burning is complete. Press the reset button or power on again to see the program running.

